# UGANDA PRISONS SERVICE MONTHLY STATISTICS SUMMARY February 2023

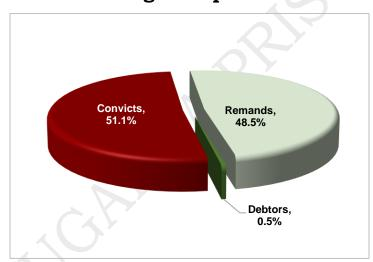
#### 1. PRISONERS

### 1.1. Population Change

Table 1: February, 2023 Average Population of Prisoners

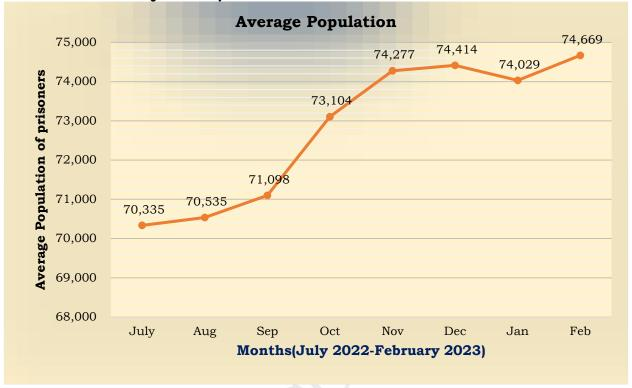
Categories	Feb-2023			Jan-2023			Percentage Change (%)
	Males	Females	Total	Males	Females	Total	
Convicts:	36,471	1,655	38,126	36,520	1,638	38,158	-0.1
Remands:	34,452	1,728	36,180	33,852	1,664	35,516	1.9
Debtors:	281	82	363	274	81	355	2.3
Total:	71,204	3,465	74,669	70,646	3,383	74,029	0.9
Percentage (%)	95.4	4.6	100.0	95.4	4.6	100.0	
Approved Capacity			20,036	7 4		20,036	
Occupancy Rate (%)			372.7			369.5	3.2

#### 1.2. Percentage composition of remands, convicts and debtors



**Figure 1:** Composition of Prisons population

## 1.3. Monthly Population Trend of Prisoners in FY2022/23 (July 2022 – February 2023)



**Figure 2:** Trend of prisoners' population growth for the period between July 2022 - February 2023

## 1.4. Population Composition Trends for Convicts, Remands, and Debtors from July 2022 to February, 2023(FY2022/23)

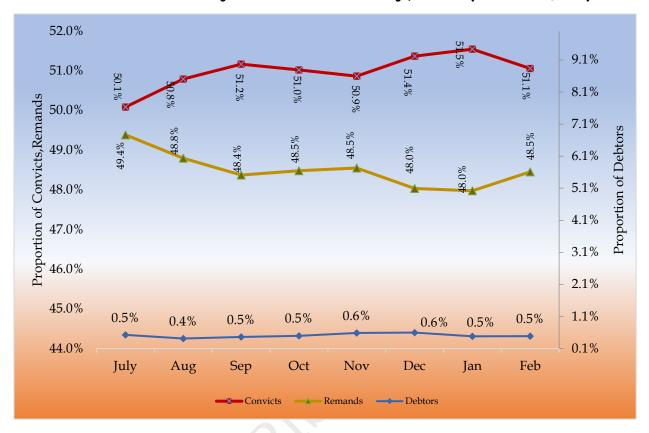


Figure 3: Monthly composition trends of convicts, remands, and debtors

## 2. STAFFING POSITION

## 2.1 Staff Strength

Table 2: February 2023 Staff Strength.

STAFF CATEGORY	GEI	TOTAL		
STAFF CATEGORT	Males	Females	IOIAL	
Uniformed	8,240	3,366	11,606	
Senior officers	353	81	434	
Principal officers	413	109	522	
NCOs	7,474	3,176	10,650	
Non-Uniformed	273	241	514	
Senior officers	100	79	179	
Junior officers	173	162	335	
Total	8,513	3,607	12,120	
Trainees at PATS	1,608	632	2,240	
CASPs	165	36	201	
CPOs	257	62	319	
Recruit Wdrs/Wdrss	1186	534	1720	
GRAND TOTAL	10,121	4,239	14,360	
Percentage	70.5	29.5	100.0	

## **2.2 Uniformed staff by Rank** *Table 3: Uniformed staff by Rank*

Table 5. Onyormea s	S	/ A 1	
Rank	Male	Female	Total
CGP	1		1
DCGP	1		1
ACGP	1		1
CP	16		16
ACP	20	7	27
SSP	32	7	39
SP	81	25	106
ASP	198	42	240
CASP	3		3
CASP (Trainees)	165	36	201
PO I	139	36	175
PO II	274	73	347
CPO	257	62	319
Ch/Wdr I	178	45	223
Ch/Wdr II	240	59	299
Ch/Wdr III	402	161	563
Sgt/Wdr	973	454	1,427
Cpl/Wdr	1,514	771	2,285
Wdr	4,167	1,686	5,853
R/Wdr	1,186	534	1,720
Total	9,848	3,998	13,846